## **3PC-015**



www.chusantoantonio.pt Porto, Portugal



# **Development and preparation of a gel for urethral** administration of 5-fluorouracil and lidocaine for the treatment of condyloma acuminatum

Antonio Daniel Mendes\*, hospital pharmacist, Centro Hospitalar Universitário de Santo António; Sara Brandão Madureira, hospital pharmacist Centro Hospitalar Universitário de Santo António; Sara Brandão Madureira, hospital pharmacist Centro Hospitalar Universitário de Santo António; Bárbara Santos, hospital pharmacist Centro Hospitalar Universitário de Santo António; Patrocinia Rocha, hospital pharmacist and Director of Pharmaceutical Services of Centro Hospitalar Universitário de Santo António





**5-FU** 

**Condyloma acuminatum** refers to anogenital warts caused by human papillomavirus (HPV). It is estimated that between 9% and 17% of men with external warts have intraurethral warts, which have the potential for malignancy. [1]

**Treatment options** are based on characteristics such as **size**, location, and number of lesions, and range from topical therapies to ablative treatments, such as surgical excision of lesions. Systemic immunotherapy may also be used. [2]

However, some disease manifestations do not find a therapeutic response on the market. Because of this shortage, the Urology Department requested collaboration in the study and the availability of an alternative for local application, with 5**fluorouracil** (5-FU) and **lidocaine** in its composition, which meets the requirements associated with the route of administration. [3,4]

An antimetabolite analogue of uracil, used alone or in combination in the local treatment of condyloma acuminatum, and is generally well tolerated. [3,4]

Anesthetic, which may also have antitumor properties, with the potential to impact disease progression, as well as increase the effects of 5-FU. [5,6]

Lidocaine

Literature related to associations between APIs prepared extemporaneously using **non-sterile** ointments has been found. [3]

Based on the research, a gel containing 2.5% 5-FU and 1% lidocaine was prepared in a sterile environment - suitable for preparing cytotoxic medications - and in a closed system (Figure 1).

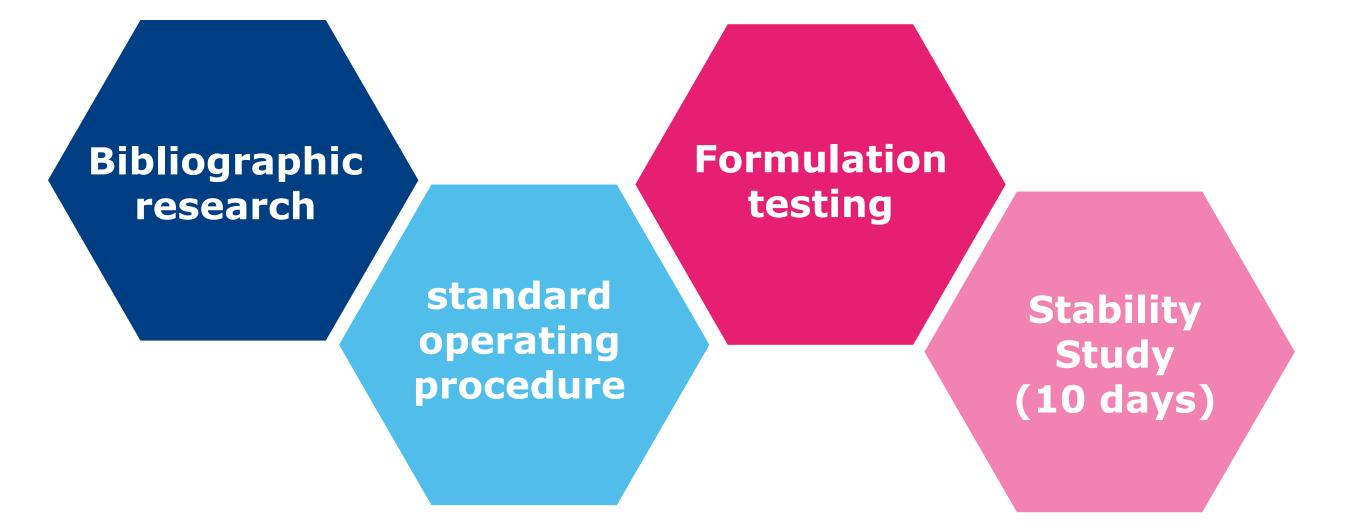
#### - AIM AND OBJECTIVES

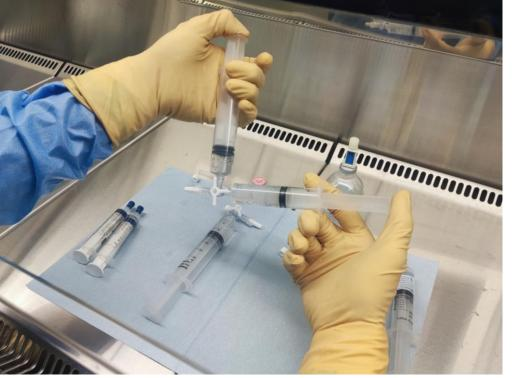
Galenic development and preparation of a compounded **medication (CM)** containing 5-FU and lidocaine for the treatment of condyloma acuminatum,

✓ Quality control of compounded medication.

**MATERIALS AND METHODS** 

Galenic development of compounded medication:





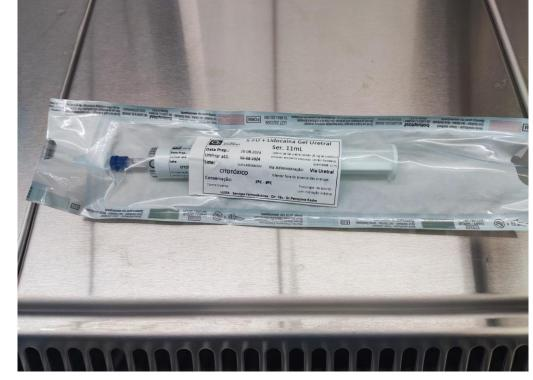
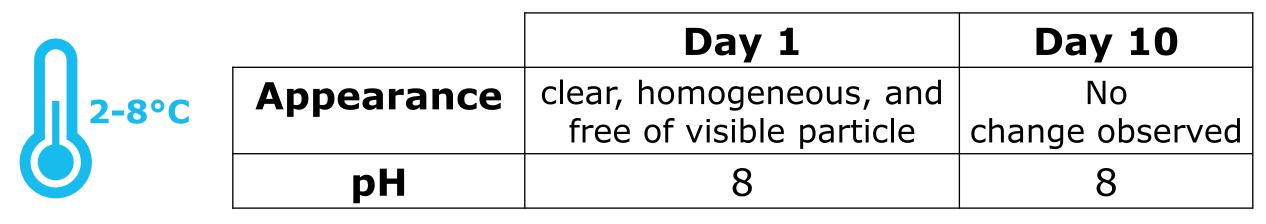


Figure 1 - Sterile gel preparation in a closed circuit

Figure 2 - Sterile gel with 2.5% 5-FU and 1% lidocaine ready to be administered

## Quality control of the compounded medication:



## 

10 days

**No alterations** → **BUD: 10-day** (general rules of the American Pharmacopoeia. [7])

## - CONCLUSION AND RELEVANCE

The pharmaceutical intervention described enabled the availability of a personalized therapy. The method used ensures the safe preparation of CM, guaranteeing its quality, particularly in terms of sterility.

Quality control of compounded medication:



In light of the results and following authorization for the preparation introduction CM, the of protocol was institutionalized. The administration was well tolerated by the patient, with no significant incidents.

## REFERENCES

[1] O'Brien, W. M. Jenson, A. B., Lancaster, W. D., et al. (1989). Human papillomavirus typing of penile condyloma. Journal of Urology, 141, 863-865.

[2] Pereira, B. J., Graça, B., Palmas, A., Eufrásio, P., Lebre, A., Andrade, P., Louro, N., Azinhais, P., Cardoso, P., Tomada, N., & Vendeira, P. (2021). Consensos em HPV Masculino da Sociedade Portuguesa de Andrologia, Medicina Sexual e Reprodução: Tratamento. Revista Internacional de Andrología, 19(3), 150-159.

- [3] Gammon, D. C., Reed, K. A., Patel, M., & Balaji, K. C. (2008). Intraurethral fluorouracil and lidocaine for intraurethral condyloma acuminata. American Journal of Health-System Pharmacy, 65, 1830-1833.
- [4] Timm, B., Connor, T., Liodakis, P., & Jayarajan, J. (2020). Pan-urethral condylomata acuminata A primary treatment recommendation based on our experience. Urology Case Reports, 31, 101149.
- [5] Chida, K., Kanazawa, H., Kinoshita, H., Roy, A. M., Hakamada, K., & Takabe, K. (2024). The role of lidocaine in cancer progression and patient survival. Pharmacology & Therapeutics, 259, 108654.
- [6] Zhou, D., Wang, L., Cui, Q., Iftikhar, R., Xia, Y., & Xu, P. (2020). Repositioning Lidocaine as an Anticancer Drug: The Role Beyond Anesthesia. Frontiers in cell and developmental biology, 8, 565.
- [7] United States Pharmacopeial Convention. (2020). United States Pharmacopeia and National Formulary (USP 43-NF 38). Rockville, MD: United States Pharmacopeial Convention.



