EAHP Statements of Hospital Pharmacy 2015-16 Survey Results (by question)

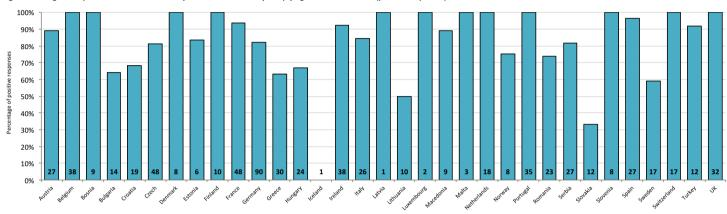
This tab enables the user to look at all of the results for a single question from the survey for every country. Select a question from the dropdown box below to see every countrie's results for that question.

Pick a question S59 - The pharmacists in our hospital ensure that the information needed for safe medicines use is accessible at the point of care

▼

S59 - The pharmacists in our hospital ensure that the information needed for safe medicines use is accessible at the point of care

Fig1. Percentage of respondents who indicated they did not have difficulty complying with the statement (positive responses)



 ${\it Total responses per country are displayed at the bottom of each bar.}$

If a respondent gave a negative response to the question posed in Figure 1, they were asked what is the cause of difficulty in complying with the statement.

The results of these follow up questions can be seen in Figures 2 and 3 (overall results and results broken down by country respectively).

Fig2. What is preventing this? (results for all countries overall)

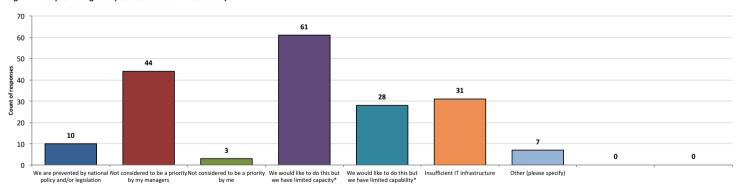
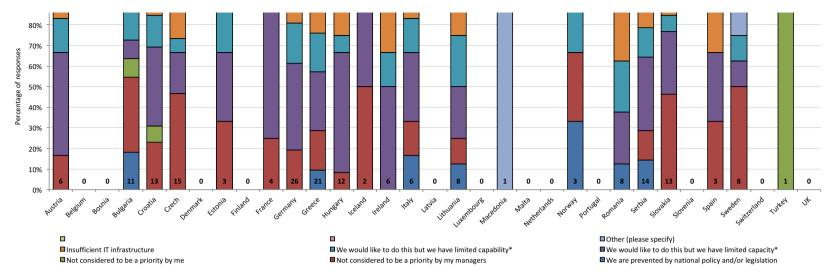


Table 1: Results for question S59

Country	Percentage of positive responses	Total Responses
Austria	89%	27
Belgium	100%	38
Bosnia	100%	9
Bulgaria	64%	14
Croatia	68%	19
Czech	81%	48
Denmark	100%	8
Estonia	83%	6
Finland	100%	10
France	94%	48
Germany	82%	90
Greece	63%	30
Hungary	67%	24
Iceland	0%	1
Ireland	92%	38
Italy	85%	26
Latvia	100%	1
Lithuania	50%	10
Luxembourg	100%	2
Macedonia	89%	9
Malta	100%	3
Netherlands	100%	18
Norway	75%	8
Portugal	100%	35
Romania	74%	23
Serbia	81%	27
Slovakia	33%	12
Slovenia	100%	8
Spain	96%	27
Sweden	59%	17
Switzerland	100%	17
Turkey	92%	12
UK	100%	32

Fig3. What is preventing this? (results broken down by country)





Total responses per country are displayed at the bottom of each bar.