

# INTEREST AND IMPLEMENTATION OF RAPID DARATUMUMAB INFUSION DURING THE HEALTH CRISIS



C. SERENI<sup>1</sup>, L. MALJEAN<sup>1</sup>, F. MOREY<sup>1</sup>, S. DUPIRE<sub>2</sub>, B. MAUGUEN<sup>1</sup> <sup>1</sup> CENTRE HOSPITALIER DE BOURG-EN-BRESSE, PHARMACY, BOURG-EN-BRESSE, France <sup>2</sup> CENTRE HOSPITALIER DE BOURG-EN-BRESSE, ONCOLOGY-HEMATOLOGY DEPARTMENT, BOURG-EN-BRESSE, France

### **BACKGROUND & IMPORTANCE**

Daratumumab is anti-CD38 monoclonal antibody now extensively used for multiple myeloma. Due to the high risk of Infusion-Related Reactions (IRRs), it is administered over a period of 4 hours. The French Myeloma Intergroup, as part of the Covid-19 outbreak, has authorized infusions of Daratumumab in 1.5 hours in clinical trials (CT) based on studies showing a safety profile comparable to long infusions.

### AIM & OBJECTIF

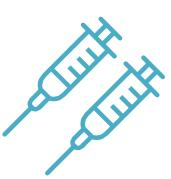
The aim of this study was to evaluate IRRs associated with rapid injection of daratumumab in a real-life population.



From June to July 2020



Patient who received



At least 2 or more doses of daratumumab





Standard infusion rate







## Data collected

- Age, sex, comorbidities
- Previous daratumuab
- Treatment protocol



A training course was organized by the pharmacy department

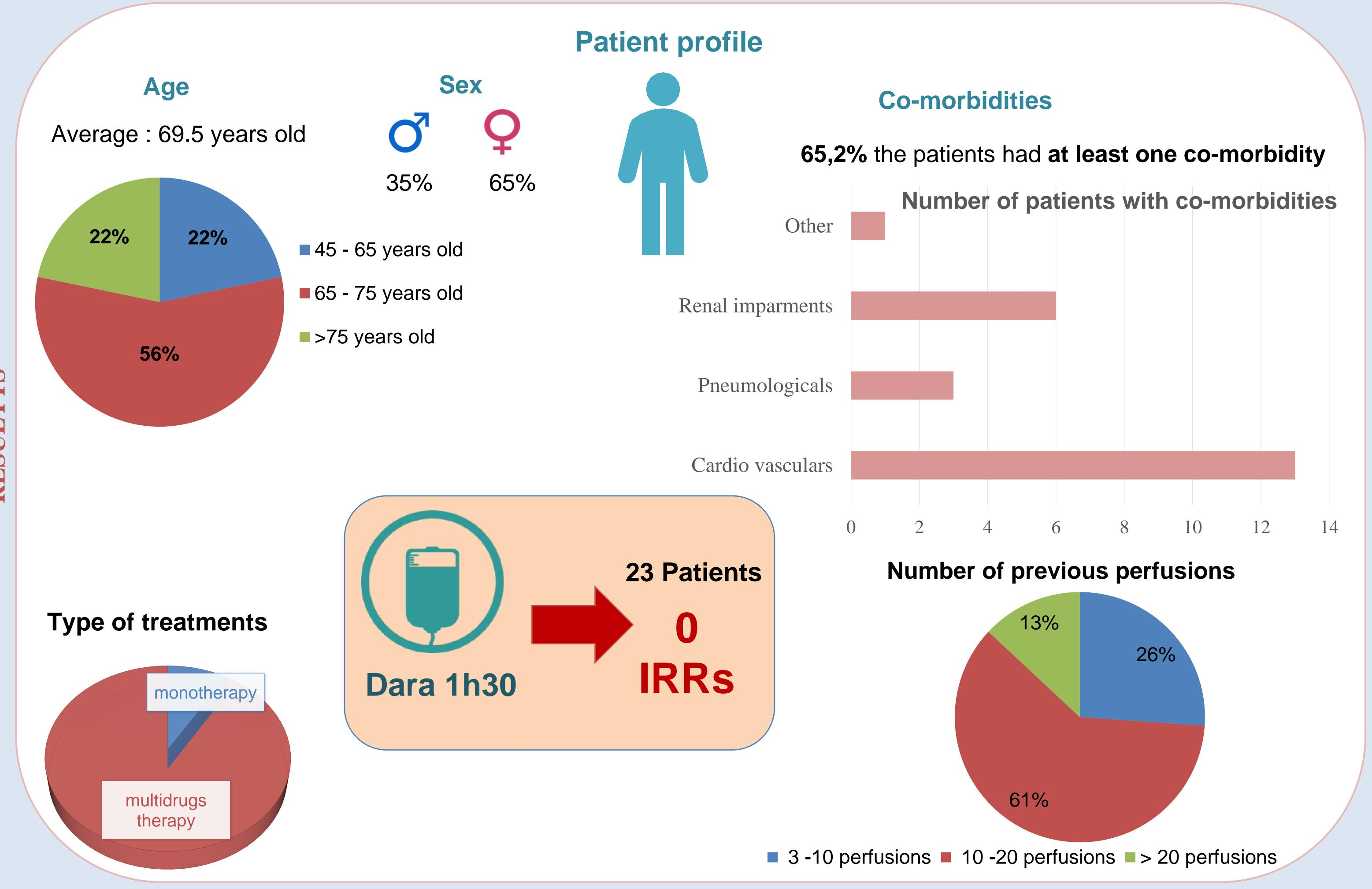


To present the new infusion rate

Safety reminders on IRRs and their monitoring




IRRs were directly recorded in validation-administration software



No IRRs were experienced during our study

These findings suggest that Rapid Daratumumab:



- Safe as Daratumumab standard perfusion rate
- Less expensive than subcutaneous Daratumumab
- Decrease time infusion
  - Reduced time contact & hospitalization during Covid-19 outbreak
  - Optimize nurse's time