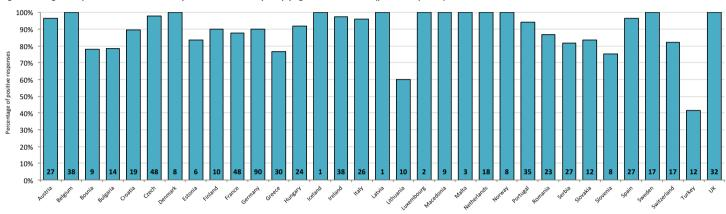
## EAHP Statements of Hospital Pharmacy 2015-16 Survey Results (by question)

This tab enables the user to look at all of the results for a single question from the survey for every country. Select a question from the dropdown box below to see every countrie's results for that question.

Pick a question S63 - The pharmacists in our hospital engage in relevant educational opportunities

## S63 - The pharmacists in our hospital engage in relevant educational opportunities

Fig1. Percentage of respondents who indicated they did not have difficulty complying with the statement (positive responses)



 ${\it Total responses per country are displayed at the bottom of each bar.}$ 

If a respondent gave a negative response to the question posed in Figure 1, they were asked what is the cause of difficulty in complying with the statement.

The results of these follow up questions can be seen in Figures 2 and 3 (overall results and results broken down by country respectively).

Fig2. What is preventing this? (results for all countries overall)

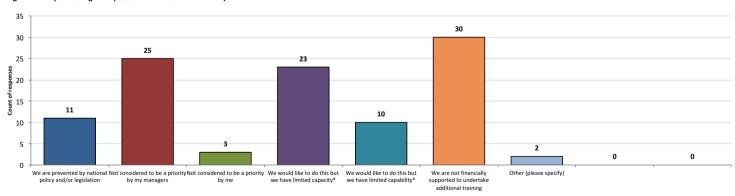
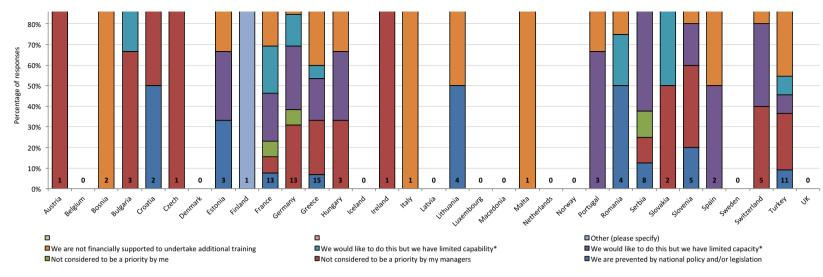


Table 1: Results for question S63

Country Percentage of positive responses Total Responses   Austria 96% 27   Belgium 100% 38   Bosnia 78% 9   Bulgaria 79% 14	oonses
Belgium 100% 38   Bosnia 78% 9	
Bosnia 78% 9	
Bulgaria 79% 14	
Croatia 89% 19	
Czech 98% 48	
Denmark 100% 8	
Estonia 83% 6	
Finland 90% 10	
France 88% 48	
Germany 90% 90	
Greece 77% 30	
Hungary 92% 24	
Iceland 100% 1	
Ireland 97% 38	
Italy 96% 26	
Latvia 100% 1	
Lithuania 60% 10	
Luxembourg 100% 2	
Macedonia 100% 9	
Malta 100% 3	
Netherlands 100% 18	
Norway 100% 8	
Portugal 94% 35	
Romania 87% 23	
Serbia 81% 27	
Slovakia 83% 12	
Slovenia 75% 8	
Spain 96% 27	
Sweden 100% 17	
Switzerland 82% 17	
Turkey 42% 12	
UK 100% 32	

Fig3. What is preventing this? (results broken down by country)





Total responses per country are displayed at the bottom of each bar.