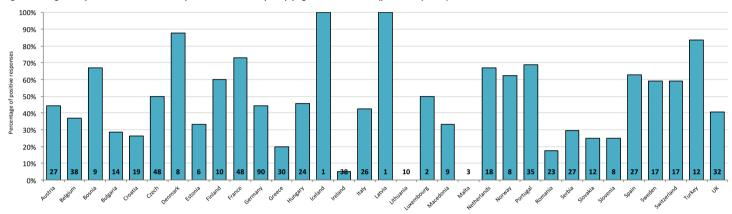
## EAHP Statements of Hospital Pharmacy 2015-16 Survey Results (by question)

This tab enables the user to look at all of the results for a single question from the survey for every country. Select a question from the dropdown box below to see every countrie's results for that question.

Pick a question S552 - Our hospital pharmacy uses computerised decision support\* to reduce the risk of medication errors

## S552 - Our hospital pharmacy uses computerised decision support\* to reduce the risk of medication errors

Fig1. Percentage of respondents who indicated they did not have difficulty complying with the statement (positive responses)



 ${\it Total responses per country are displayed at the bottom of each bar.}$ 

If a respondent gave a negative response to the question posed in Figure 1, they were asked what is the cause of difficulty in complying with the statement.

The results of these follow up questions can be seen in Figures 2 and 3 (overall results and results broken down by country respectively).

Fig2. What is preventing this? (results for all countries overall)

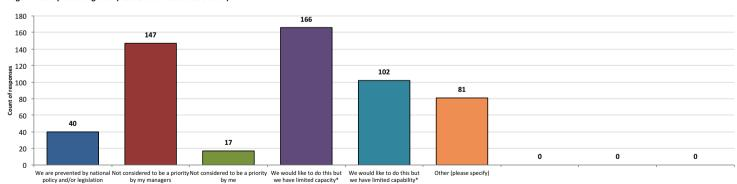
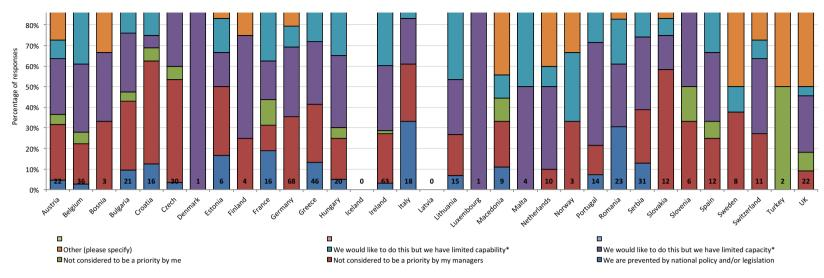


Table 1: Results for question S552

Country	Percentage of positive responses	<b>Total Responses</b>
Austria	44%	27
Belgium	37%	38
Bosnia	67%	9
Bulgaria	29%	14
Croatia	26%	19
Czech	50%	48
Denmark	88%	8
Estonia	33%	6
Finland	60%	10
France	73%	48
Germany	44%	90
Greece	20%	30
Hungary	46%	24
Iceland	100%	1
Ireland	5%	38
Italy	42%	26
Latvia	100%	1
Lithuania	0%	10
Luxembourg	50%	2
Macedonia	33%	9
Malta	0%	3
Netherlands	67%	18
Norway	63%	8
Portugal	69%	35
Romania	17%	23
Serbia	30%	27
Slovakia	25%	12
Slovenia	25%	8
Spain	63%	27
Sweden	59%	17
Switzerland	59%	17
Turkey	83%	12
UK	41%	32

Fig3. What is preventing this? (results broken down by country)





Total responses per country are displayed at the bottom of each bar.