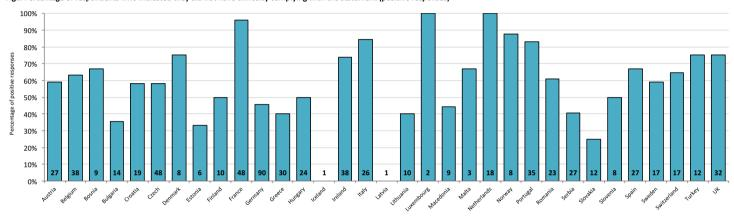
## EAHP Statements of Hospital Pharmacy 2015-16 Survey Results (by question)

This tab enables the user to look at all of the results for a single question from the survey for every country. Select a question from the dropdown box below to see every countrie's results for that question.

Pick a question S524 - In the past three years have you undertaken an audit to identify priorities for improvement in medicines use processes?

S524 - In the past three years have you undertaken an audit to identify priorities for improvement in medicines use processes?

Fig1. Percentage of respondents who indicated they did not have difficulty complying with the statement (positive responses)



Total responses per country are displayed at the bottom of each bar.

If a respondent gave a negative response to the question posed in Figure 1, they were asked what is the cause of difficulty in complying with the statement.

The results of these follow up questions can be seen in Figures 2 and 3 (overall results and results broken down by country respectively).

Fig2. What is preventing this? (results for all countries overall)

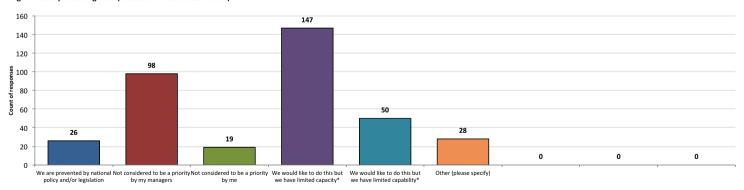
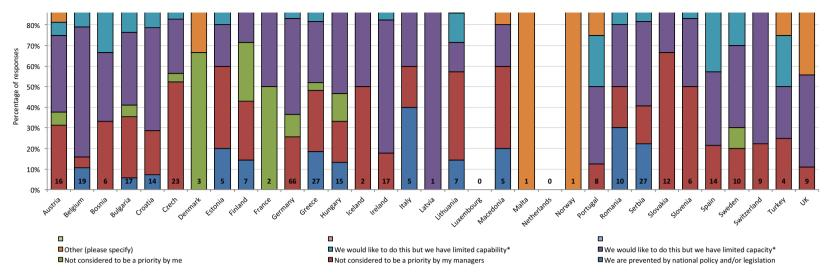


Table 1: Results for question S524

Country	Percentage of positive responses	Total Responses
Austria	59%	27
Belgium	63%	38
Bosnia	67%	9
Bulgaria	36%	14
Croatia	58%	19
Czech	58%	48
Denmark	75%	8
Estonia	33%	6
Finland	50%	10
France	96%	48
Germany	46%	90
Greece	40%	30
Hungary	50%	24
Iceland	0%	1
Ireland	74%	38
Italy	85%	26
Latvia	0%	1
Lithuania	40%	10
Luxembourg	100%	2
Macedonia	44%	9
Malta	67%	3
Netherlands	100%	18
Norway	88%	8
Portugal	83%	35
Romania	61%	23
Serbia	41%	27
Slovakia	25%	12
Slovenia	50%	8
Spain	67%	27
Sweden	59%	17
Switzerland	65%	17
Turkey	75%	12
UK	75%	32

Fig3. What is preventing this? (results broken down by country)





Total responses per country are displayed at the bottom of each bar.