

Permeation enhancers:

excipients to be considered in topical formulations with systemic adverse effects

A.L. Sousa¹, A. Palmeira-de-Oliveira^{1,2}, <u>M. Morgado</u>³, J. Martinez-de-Oliveira¹, R. Palmeira-de-Oliveira^{1,2}. ¹Faculty of Health Sciences- University of Beira Interior, CICS:UBI - Health Sciences Research Center, Covilhã, Portugal. ²Labfit HPRD Health Products Research and Development, Lda, Edifício UBIMEDICAL Estrada Municipal 506, 6200-284 Covilhã, Portugal ³Centro Hospitalar Cova da Beira- EPE, Covilhã, Portugal.

DI-066

CICS – Centro de Investigação em Ciências da Saúde, Faculdade de Ciências da Saúde, Universidade da Beira Interior, 6200-506 Covilhã

www.fcsaude.ubi.pt/cics

Background

Most topical dermatologic preparations are presented as semisolids meant to be locally active. Although the stratum corneum acts as the rate-limiting barrier, variable systemic adverse effects may occur due to drug permeation through the skin (1). Formulations often include penetration enhancers either intentionally selected for this function or as excipients with other purposes which end up by facilitating the percutaneous absorption of the active ingredients.

To review the most frequently used permeation enhancers in topical preparations in view of their potential role in promoting systemic adverse effects.

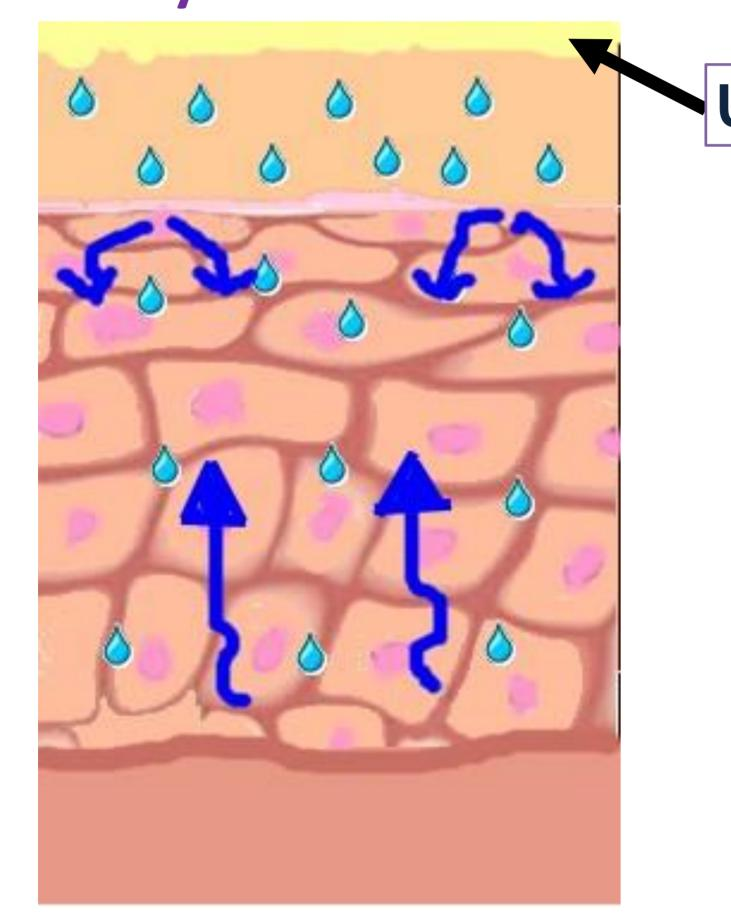
Material and methods

Bibliographic search in PubMed, Google Scholar and Science Direct using the terms «permeation enhancer», «skin permeation», «systemic absorption of topical drugs».

Results

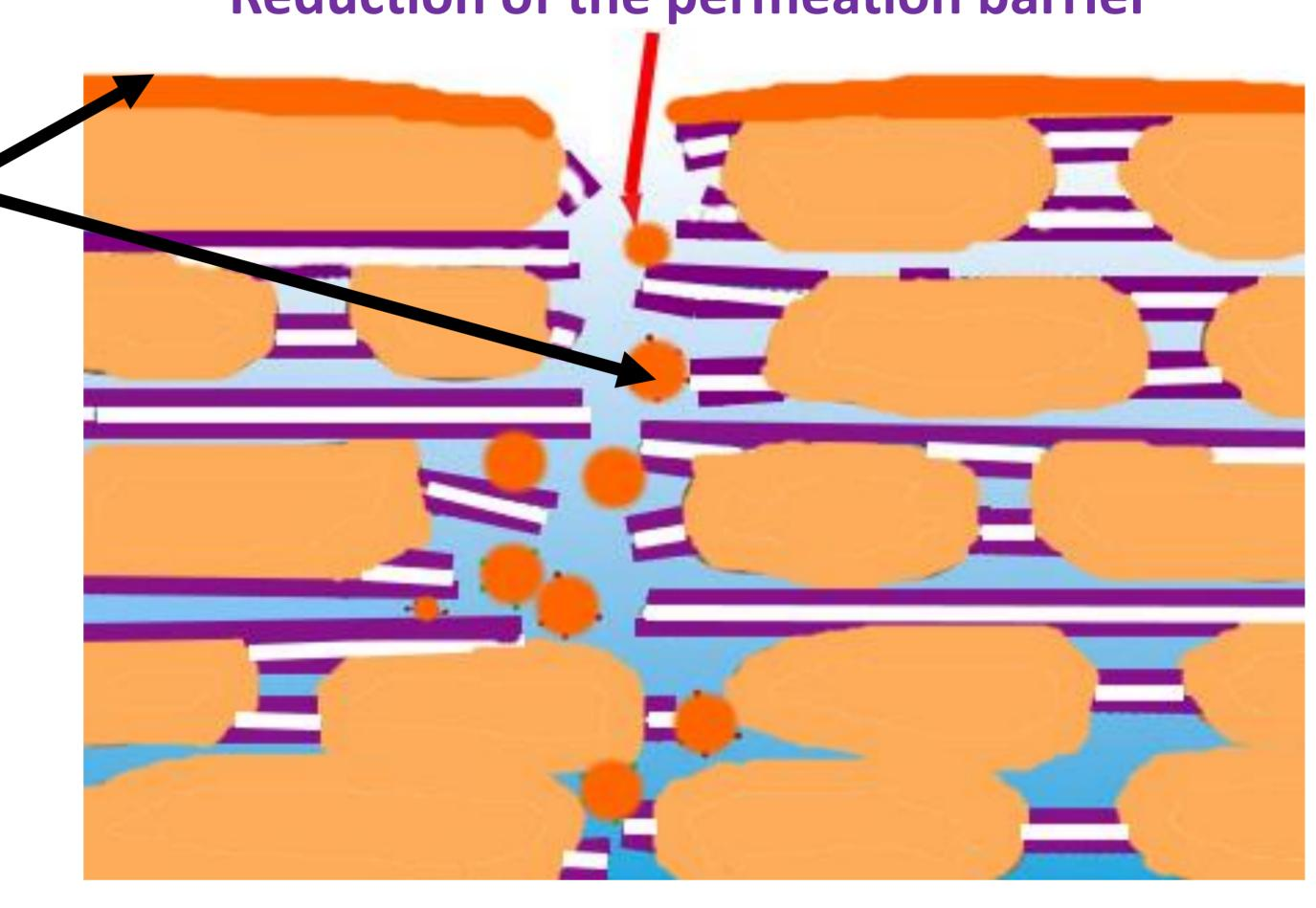
Occlusive dosage forms, such as ointments, may promote drug permeation by increasing the hydration and temperature of the stratum corneum. Concerning excipients several mechanisms have been identified:

Skin hydration increase

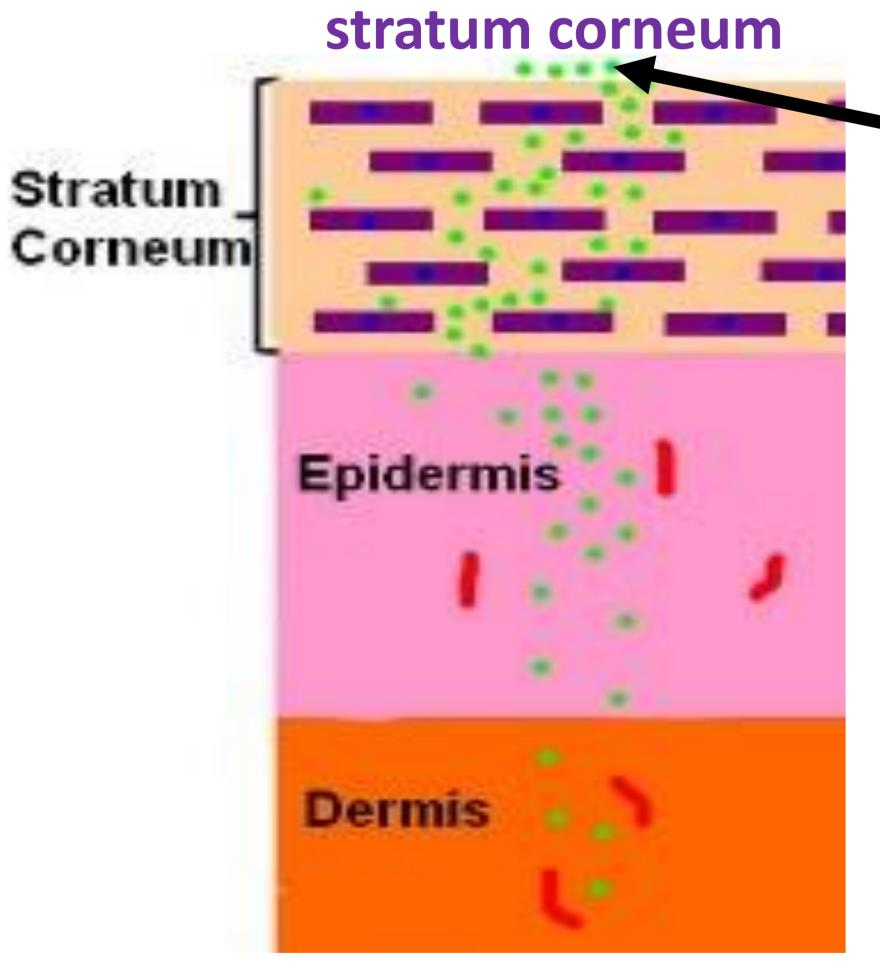


Amides, used as solvents and that act through drug partitioning improvement

Reduction of the permeation barrier



Substances which pass through the

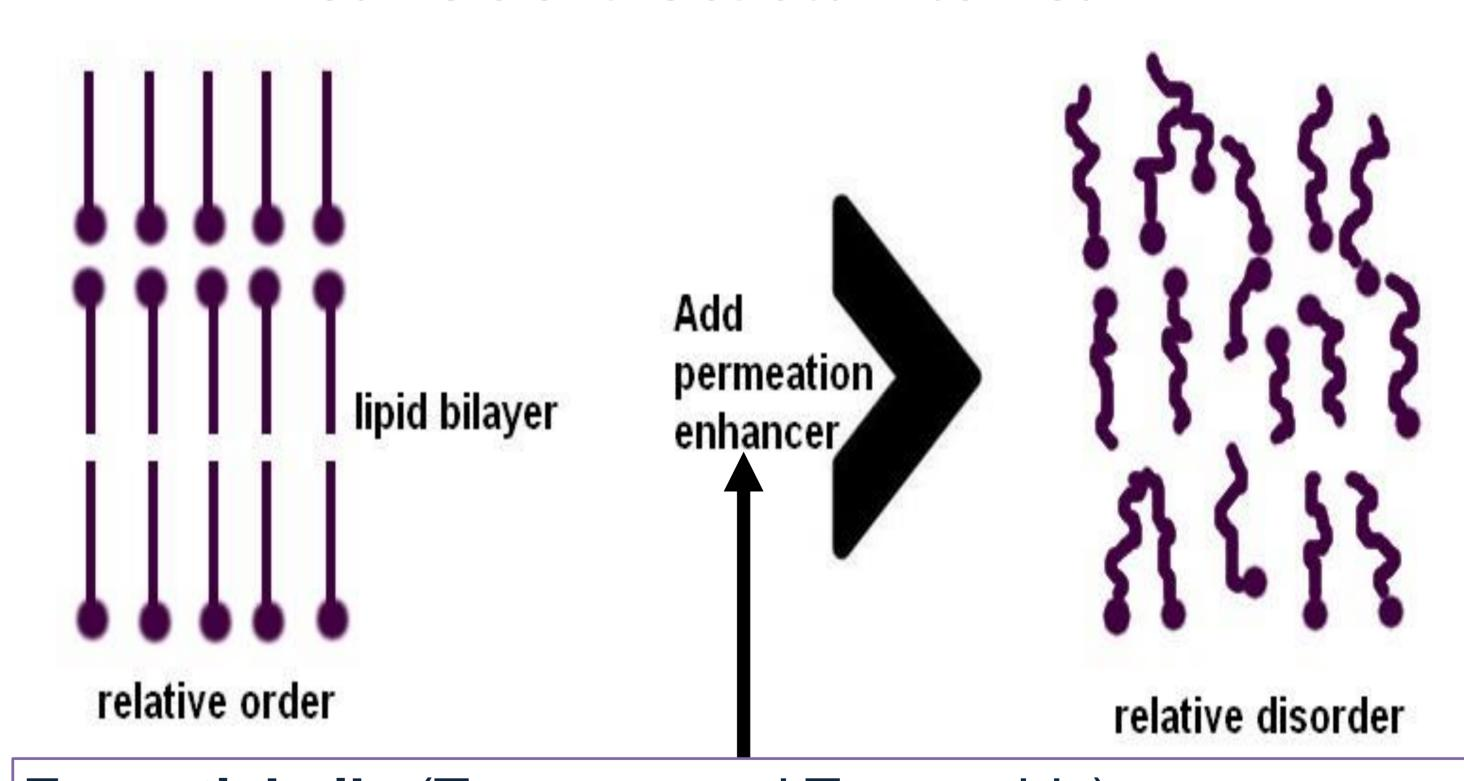


Pyrrolidones (affect hydrophilic and lipophilic drugs); Surfactants (anionic or cationics, used as emulsifiers); Small peptides (act

by stabilizing structural proteins in the skin).

by interacting with the intracellular keratin

Modifiers of the stratum corneum



Essential oils (Terpenes and Terpenoids);

Fatty acid esters (isopropyl myristate, promote drug solubility); Sulphoxides (DMSO);

Alcohols, Fatty alcohols and Glycols (ethanol can increase drug solubility and extract some of the lipid fraction from the stratum corneum).

The inclusion of such excipients in topical formulation may therefore influence drug's efficacy and safety. For example, topical corticosteroids can cause systemic side effects, especially in children and elderly patients. Vehicles such as propylene glycol and ethanol may increase permeability after prolonged use and very occlusive vehicles might enhance absorption by increasing the hydration of stratum corneum (2).

Conclusion

The effectiveness and safety of dermatologic therapies depend on both the active drug and the properties of the vehicle. The identification of the permeation enhancers included in topical preparations may be useful for hospital pharmacists in identifying and understanding their potential systemic adverse effects.

References and/or Acknowledgements

1 - Chang RK, Raw A, Lionberger R, Yu L. Generic development of topical dermatologic products:formulation development, process development, and testing of topical dermatologic products. Aaps j. 2013;15(1):4152.

2 - Dhar S, Seth J, Parikh D. Systemic side-effects of topical corticosteroids. Indian J Dermatol. 2014;59(5):460-4.

Projecto apoiado por: (PEst-C/SAU/UI0709/2011)





